Phonics Level 6 Learning at Home Activity Booklet

dge

**S** 

2

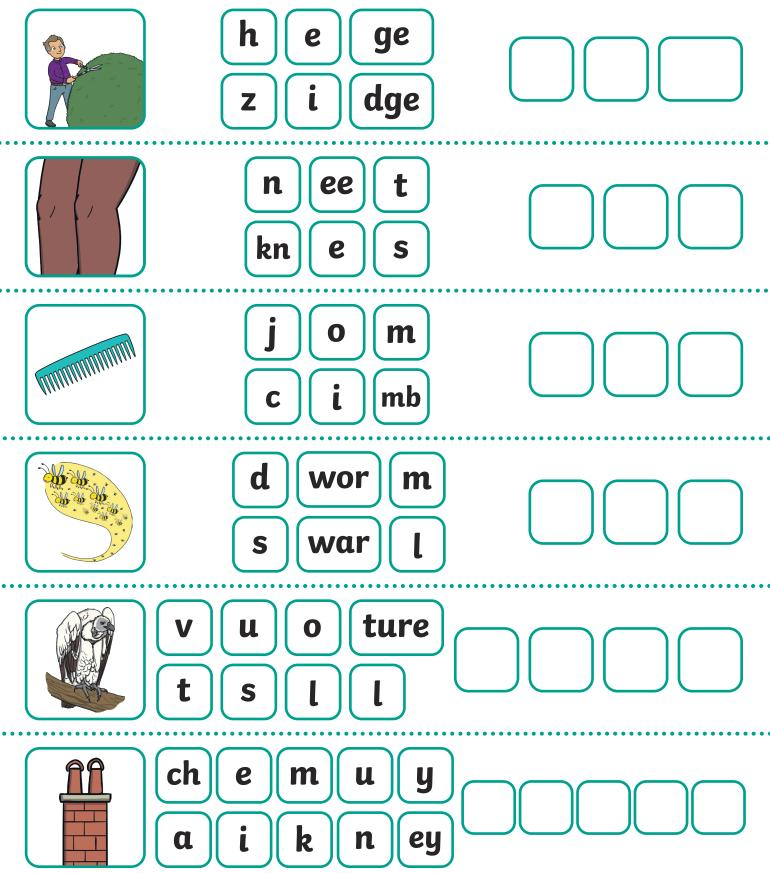


ge

6

# Say It, Join It, Write It


Look at the picture. Say the word. Join the letters to build the word then write the word in the boxes.





# Adding -ed Board Game


Use counters and a dice to play this fun '-ed' suffix game. Each player rolls the dice and moves their counter along the board. Each time a player lands on a word, they must write down the new form of that word using the '-ed' suffix. Be careful, as sometimes the new '-ed' suffix might mean that you have to only add a '-d', or it might need an extra consonant. Good luck!





#### Level, 6, Read, and, Match

Read the captions and match them to the correct picture.



EGENT STUDIES

Sam tried baking a wedding cake.

Ami flew her colourful kite on a hill next to the sea.

The submarine rose quickly from the sea and shone brightly in the sun.

Tony went to the park and played with his dog.

"The train's here!" called Ryan to his dad.

The groom saw his bride and thought he was the luckiest man in the world. Level 6 Common Exception Words Word Search

u	h	α	l	f	b	u	х	С	V	V	h
n	j	t	g	r	е	α	t	0	d	i	f
f	d	0	0	r	α	r	W	l	α	t	r
a	r	u	S	0	k	е	n	0	u	g	h
V	V	С	d	u	l	е	t	u	g	С	Х
0	f	h	i	d	a	i	W	r	h	d	u
u	j		b	0	u	g	h	t	t	q	t
	J	y	D	U	00	9	11	L	C	4	L
r	g	y x	a	e	_	9 h		a		ч f	h
	•	•		е		h	W	a			
r	g	X	a	e s	t	h t	w h	a l	е	f	h
r i	g o	x r	a g	e s	t w o	h t	w h	a l	e r h	f p q	h e

door four daughter bought whole two favourite eight build colour great enough does half heart talk touch

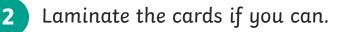


### Level, 6. GPC, and Mnemonic, Flashcards

#### -Instuctions:

3


Cut the cards and fold them in half so that the GPC is on one side and the mnemonic is on the other.




Use the cards to help practise identifying the GPCs. Ask children to say the sound and then turn them over to check the mnemonic to see if it is correct.

#### -Ideasfor Activities

- Practise letter recognition by saying the phoneme and then turning over the card to check if it is correct.
- Copy the graphemes to practise letter formation.
- Put the cards together to spell out words.
- Bury the words in sand and let children find and dig them out.























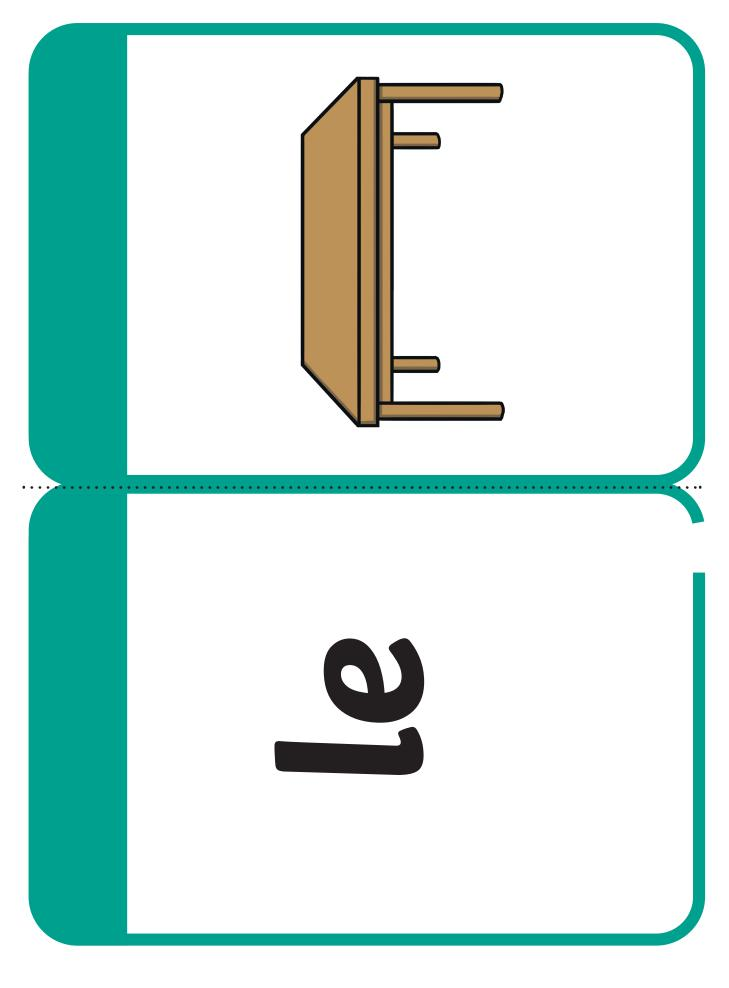








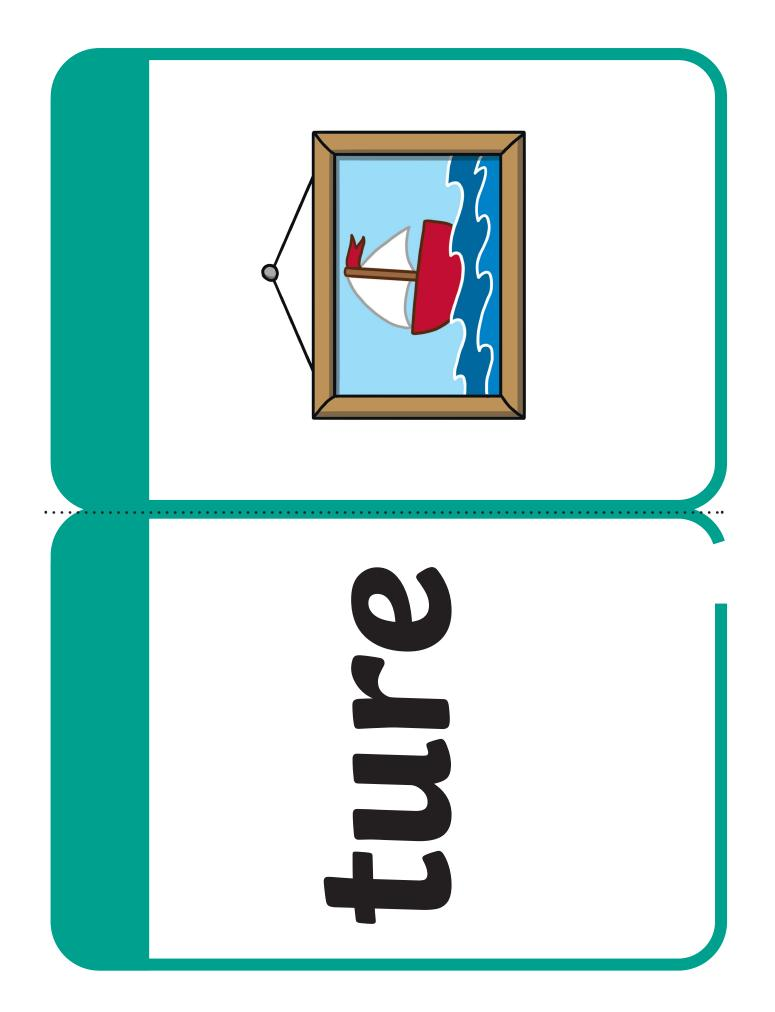














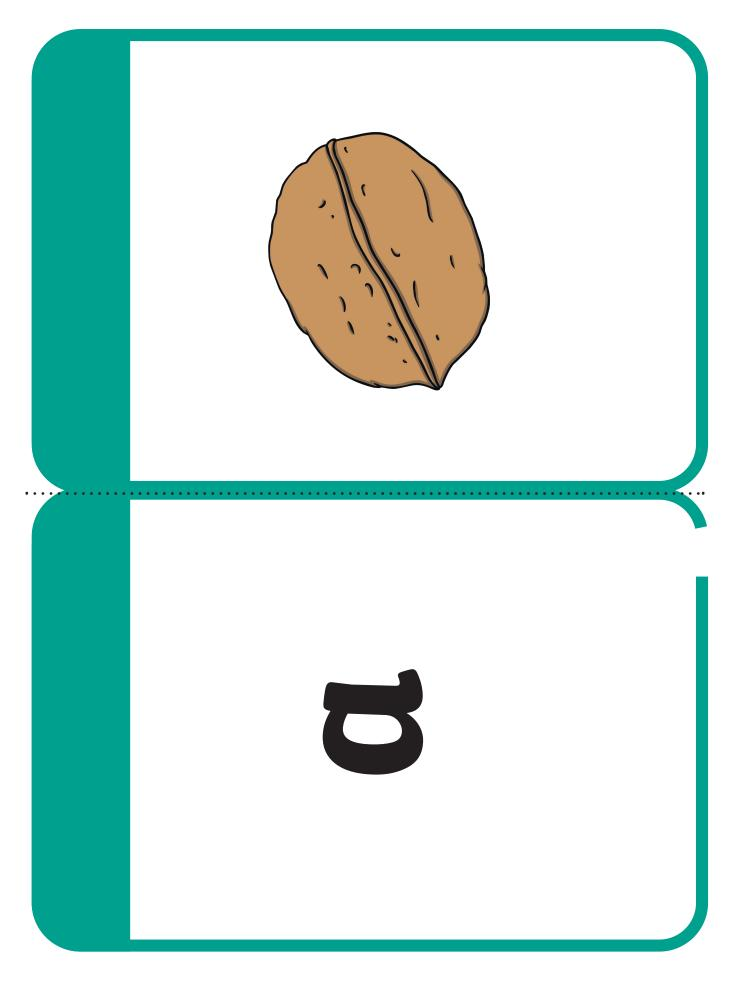























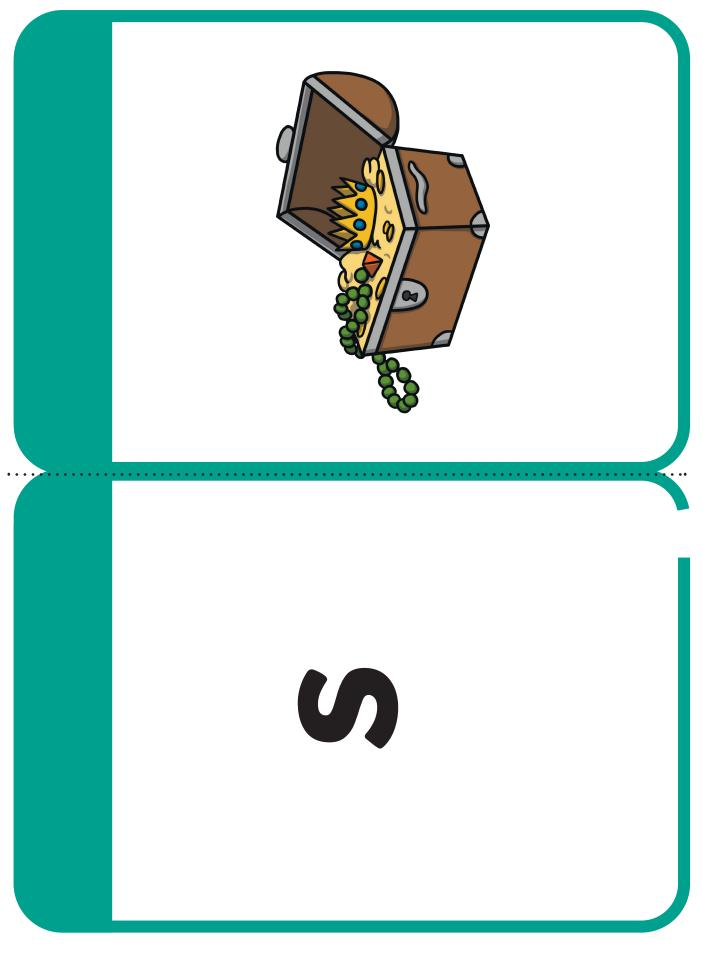









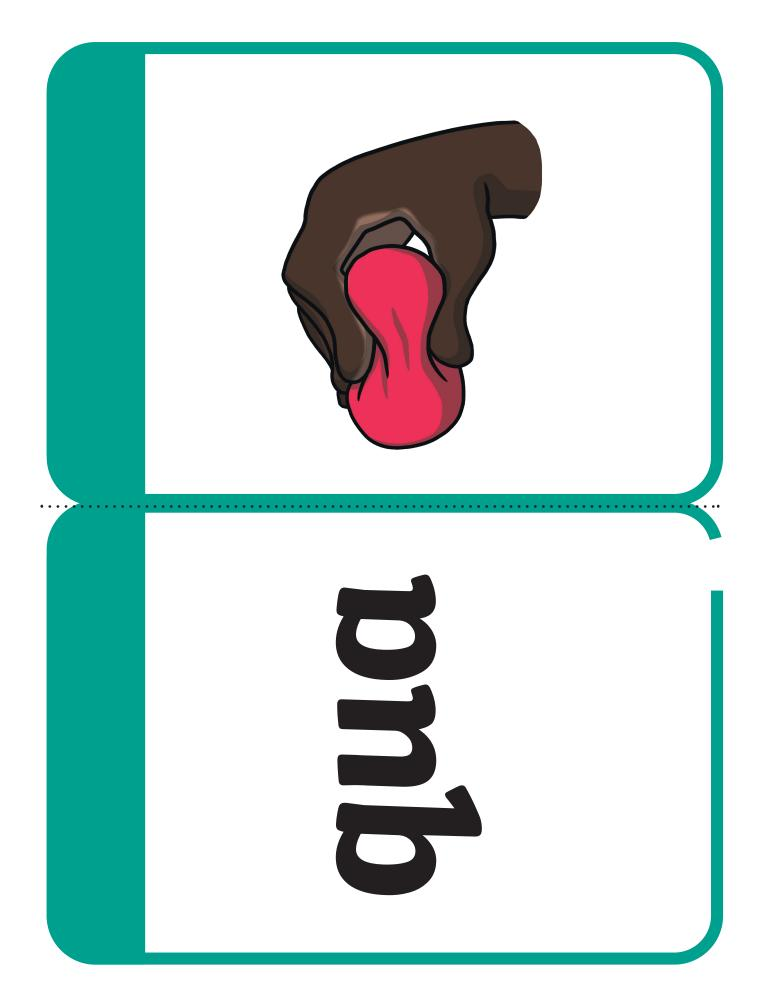



















#### Level&Common Exception Words WordSearch Answers

